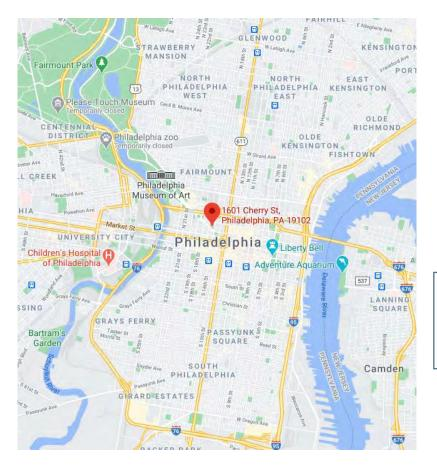


OFFICE BUILDING SUBLEASE

Three Parkway (1601 Cherry St) - Suite 850 Philadelphia, PA 19102





PROPERTY OVERVIEW

- Excellent views of Ben Franklin Parkway, Love Park, and Logan Square
- Very large open offices perfect for separating departments and social distancing within the space
- Three sides of floor to ceiling windowed space allowing an abundance of natural light
- Furniture available and negotiable
- Kitchen with two refrigerators, dish washer, sink, and microwave.
- Tenant lounge
- Amenity floor with conference center, fitness center and locker rooms
- · Bike storage room
- Building is across the street from the new Victory Brewing Company brewery

15 MINUTE DRIVE TIME

Population 733,211
Median Household Income \$46,582
Medical Spending \$142,524,098

CONTACT

Brian Sherlock brian@dtspade.com 856.296.2229

· People Count. Location Matters. Find Your Place.


1635 MARKET STREET SUITE 1600 PHILADELPHIA, PA 19103 267.521.1200

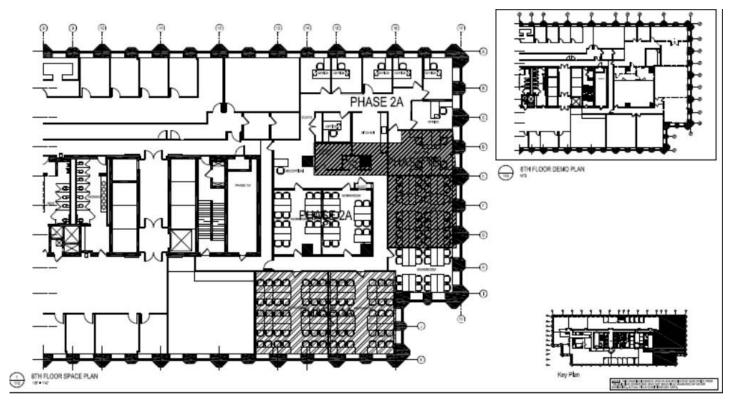
DTSPADE.COM



OFFICE BUILDING SUBLEASE

Three Parkway(1601 Cherry St) - Suite 850 Philadelphia, PA 1910





People Count. Location Matters. Find Your Place.-

1635 MARKET STREET SUITE 1600 PHILADELPHIA, PA 19103 267.521.1200

DTSPADE.COM